

BH30 SERIES

TODAY'S DIGITAL INTELLIGENCE MOVES YOUR GATE



















WHAT WE DO

INNOVATION, TOP NOTCH MECHANICS AND NEVER-ENDING TECHNOLOGICAL RESEARCH ARE THE ELEMENTS THAT MAKE ROGER TECHNOLOGY A UNIQUE AND DIFFERENT COMPANY

Starting from our first day of work we immediately gave priority to the development and production of excellent, completely Italian mechanics, based only on top quality ferrous and non ferrous raw materials and guaranteed by impeccable production and surface treatment processes. It was just a few years later, starting in the 1990s, that we created the first major step in our history, by implementing a real mass production line for completely robotised motors, thus becoming a reference outsourcer for major brands of the gate automation market.

PEOPLE, IDEAS AND PRODUCT EXPERIENCE

From the very beginning Roger Technology has evolved and grown because it's people believe that any bright idea can lead to great change in the future. Our people are passionate and innovative in our approach to every challenge, allways pushing the boundaries to develop extraordinary products.

In our language we translate the word "experience" as passion. It is this passion that drives us in the development of revolutionary new products that serve the real needs of our customers. We understand that our customers want a product designed around the way that they work.





OUR PLUSES

EXCELLENT RAW MATERIALS

Steel, ductile cast iron, aluminium, bronze, copper and titanium have always been the main and exclusive raw materials used in the advanced engineering processes of our company.



PRODUCTION TECHNOLOGY

At Roger Technology all internal manufacturing is carried out on optimised production lines making use of very advanced technology. We have invested heavily in robotics and automated all product manufacturing phases.

This ensures that all components and semi-finished products are highly reliable and are fully complient with our exceptionally high quality standards.



INTERNAL ASSEMBLY

Our highly qualified and dedicated staff oversee the fitting and assembly stages. Every piece of equipment is checked by our all italian personnel to ensure that we deliver reliable products to our customers.



MADE IN ITALY

All solutions, products, design and the complete production process of Roger Technology is developed in Italy with the use of materials of primary quality always found in the market trough partner suppliers that share the same passion and professionality of our company in developing products technologically reliable, efficient and simple in the way that they have been made for being installed and used.



BRUSHLESS MOTOR

A DIGITAL BRUSHLESS MOTOR WITH PERMANENT MAGNETIC FIELD, DIGITAL ELECTRONICS FOR THE COMPLETE MANAGEMENT OF THE AUTOMATION SYSTEM CONTROL. DESIGNED FOR SUPER INTENSIVE USE WITH THE ADDED BENEFIT OF A SUPER LOW POWER CONSUMPTION: THIS IS ROGER BRUSHLESS

We are the creators at the heart of the product! All of our digital brushless motors are designed and manufactured in our own factories. Using dedicated automated machines the motors are wound with ultimate precision.

DIGITAL BRUSHLESS MOTOR

Revolutionary and innovative digital Brushless motor with permanent magnetic field, three-phase sinusoidal power supply with native encoder that allows super-intensive use of the automation system with extremely low power consumption, not only providing 100% compliance with all the automation system management and safety rules, but setting new standards in gate safety.


NEW GENERATION OF ELECTRONICS

The new control unit with onboard digital Brushless controller. Without traditional relays and due to the revolutionary MOSFET quadrant system and its control technology entirely based on a DSP (Digital Signal Processor) microcontroller, it represents a new generation of electronic cards created to safely handle all movement phases of the automation system.

ENGINEERING PASSION

All the mechanical components and gears are manufactured in steel, cast iron and bronze. The automation system casings are made from titanium-reinforced die-cast aluminium. All the gears are inspected and assembled on high-quality bearings and inserted on precise seats machined to provide absolute precision between the axes.

A TECHNOLOGY THAT OFFERS MAXIMUM PERFORMANCE BUT CONSUMES LESS POWER THAN OTHER MOTORS



COMPLETELY BRUSHLESS

THE REVOLUTIONARY DIGITAL MOTOR WITH 12 UNIQUE FEATURES



3-PHASE DIGITAL BRUSHLESS MOTOR

A very powerful motor with substantial torque. The motor is compact and neat due to the special concentrated coil windings, it is powered by a three phase sinusoidal system.



NO PROBLEM IN THE EVENT OF POWER FAILURE

With the help of internal or external batteries and the associated battery charging card, your automation system continues to operate for a considerable time even during prolonged power cuts, ensuring many more operations than traditional technologies.



SPEED, ACCELERATION AND DECELERATION WITH EXTREME ELEGANCE

The automation system with brushless digital technology creates perfect and elegant movements. With a constant force and torque at every point and with the option of varying the speed on deceleration and acceleration the system can be managed with maximum safety.



EXTREMELY LOW ENERGY CONSUMPTION

A motor that can operate at low voltage in super-intensive use and which can operate in environments with extremely demanding weather conditions while maintaining very low energy consumption and absorption levels. We can move a 600 kg sliding gate and use less than 30W of power.



DIGITAL AND VECTORIAL AUTOMATION CONTROLLER

The BRUSHLESS digital controller, which operates at low voltage 24V/36V DC, allows 100% control of the automation system in digital mode.Due to its operation entirely based on a DSP microcontroller the travel and all the movements of your automation system can therefore be programmed and customised easily, precisely and elegantly.



MOTOR AT AMBIENT TEMPERATURE

The brushless motor was created with the main goal of being a motor for super intensive use and with a 99% efficiency. Regardless of how many operations the engine performs in a day, it allways remains cold or at the most reaches the outside ambient temperature.





THE DIGITAL SILENCE OF THE MOTOR

One great impact is the **silence** or the near absence of noise, generated by the BRUSHLESS motor during all its movements.



MOTOR FOR SUPER-INTENSIVE USE

We wanted to surprise our customers with a product that was fundamentaly different to any other product on the market.

Fact: our motor remains permanently cold even after many days of super intensive use.



IMPACT, OBSTACLE DETECTION AND REVERSAL IN TOTAL SAFETY

Thanks to digital technology we are able to detect an obstacle and reverse the motor instantly, by simply specifying the torque of the motor, the sensitivity, the time and the travel of the reversal. All in full compliance with safety requirements.



ONBOARD NATIVE DIGITAL ENCODER

The BRUSHLESS motor has a highly advanced native digital encoder that controls management of automation systems in a safe, precise and extremely elegant manner.



SIMPLE INSTALLATION WITH A SINGLE 3-WIRE CABLE

The BRUSHLESS motor can be installed by simply connecting it using three wires! What could be easier? This will provide full digital management of your automation system thanks to the **SENSORELESS** and **SENSORED** (absolute encoder) technology incorporated in the BRUSHLESS sliding gate motors.



ADVANCED PRECISION ENGINEERING TO OBTAIN OPTIMAL MOTOR PERFORMANCE

We have created a mechanism that gives you the opportunity to get the maximum performance out of the motor. A product which combines the quality of the internal production processes, the mechanical processing and the use of high quality ferrous and non-ferrous materials.

WHY BRUSHLESS?

DIGITAL, SMART, POWERFUL, ELEGANT, ROBUST AND ALL-ITALIAN



1 STANDBY BATTERIES IN THE EVENT OF POWER FAILURE

No problem in the event of power failure change to due to the onboard standby batteries with two 12V DC 1.2 a/h batteries and the associated charging card located in a protected position inside the gate operator cover.

2 MULTIFUNCTION DIGITAL DISPLAY

4-quadrant digital display with 6 function keys that allow you to go through the various parameters, change their values, check error messages and input statuses and perform all the self-learning phases.

3 CONTROL ON DSP MICROCONTROLLER

Management of the BRUSHLESS motor by connection of a single 3-wire cable, with full digital management of your automation system thanks to the power control technology of the SENSORED motor.

4 PLUG-IN 2-CHANNEL RADIO RECEIVER

Powerful 2-channel radio receiver with up to 500 storable radio controls, available in fixed code or rolling code versions.

WIDE AVAILABILITY OF INPUTS

The digital controller offers a wide range of inputs for management and connection of all accessories and safety devices.

6 LIMIT SWITCH FOR ANY INSTALLATION

The whole range of sliding gate motors in the BH30 series is available with a mechanical limit switch or magnetic limit switch managed by the powerful onboard native digital encoder.

7 BRUSHLESS DIGITAL MOTOR

Digital brushless motor based on a permanent magnetic field which uses neodymium iron-boron magnets inside the rotor. With special concentrated coil windings, powered by a three-phase sinusoidal power system and available in 24V, 36V and 220V AC versions, the motor is extremely compact and operates at ambient temperature, guaranteeing super-intensive use with extremely low consumption.

8 EXTREMELY POWERFUL DIGITAL FNCODER

Thanks to the SENSORED technology and the native encoder in the motor, it is possible to exploit the technology provided by a motor encoder with a computing capacity of 4096 pulses per revolution. An effective power control that allows safe management of the automation system in all its movements, especially in the obstacle detection phases.

9 HIGH QUALITY WORM GEARS AND BEARINGS

Special worm gears and motor shafts obtained by pressure rolling processes guarantee durability and silence.
Use of high-quality ball bearings with double protection.

10 HIGH PRECISION ENGINEERING

Reducer gears made with only with high quality materials such as aluminium, steel, cast iron and bronze; gears assembled with high-quality double-shielded ball bearings in order to obtain absolute precision between their axes.

11 ECCENTRIC ALUMINIUM LOCK RELEASE LEVER

The release lever is made entirely of aluminium with opening by key cylinder. The opening system is based on a very robust and powerful eccentric operating method, and on the principle of the double lever, which unlocks the automation system easily and reliably.

12 REINFORCED ALUMINIUM BODY

The BH30 body is made completely of aluminium reinforced with titanium. The thicknesses are increased and reinforced in the areas of greatest stress or possible wear. Treatment with epoxy paints to protect the body from the weather.

TECHNICAL SPECIFICATIONS

	BH30/603/HS BH30/603/HS/115	BH30/604/HS	BH30/803 BH30/803/115	вн30/804	BH30/804/R
DESCRIPTION	Electromechanical HIGH SPEED BRUSHLESS motor, low voltage, super intensive use, with native encoder onboard, irreversible ideal for sliding gates up to 600 kg with built-in digital controller B70 series, mechanical limit switch.	Electromechanical HIGH SPEED BRUSHLESS motor, low voltage, super intensive use, with native encoder onboard, irreversible ideal for sliding gates up to 600 kg with built-in digital controller B70 series, magnetic limit switch.	Electromechanical BRUSHLESS motor, low voltage, super intensive use, with native encoder onboard, irreversible ideal for sliding gates up to 1000 kg. with built-in digital controller B70 series, mechanical limit switch.	Electromechanical BRUSHLESS motor, low voltage, super intensive use, with native encoder onboard, irreversible ideal for sliding gates up to 1000 kg with built- in digital controller B70 series, magnetic limit switch.	Electromechanical BRUSHLESS motor, low voltage, super intensive use, with native encoder onboard, reversible ideal for sliding gates up to 800 kg with built- in digital controller B70 series, magnetic limit switch.
MAX GATE WEIGHT	600 kg	600 kg	1000 kg	1000 kg	800 kg
POWER LINE SUPPLY	230V AC / 115V AC - 50Hz	230V AC - 50Hz	230V AC / 115V AC - 50Hz	230V AC - 50Hz	230V AC - 50Hz
MOTOR POWER SUPPLY	24V	24V	24V	24V	24V
POWER RATING	130W	130W	200W	200W	140W
FREQUENCY OF USE	Intensive use	Intensive use	Intensive use	Intensive use	Intensive use
THRUST	50 - 500N	50 - 500N	50 - 1000N	50 - 1000N	60 - 600 N
OPERATING TEMPERATURE	-20+55°C	-20+55°C	-20+55°C	-20+55°C	-20+55°C
PROTECTION LEVEL	IP43	IP43	IP43	IP43	IP43
REDUCTOR TYPE	Irreversible	Irreversible	Irreversible	Irreversible	Reversible
MANOEUVRE SPEED	26 m/min (0.4 m/s)	26 m/min (0.4 m/s)	12 m/min (0.20 m/s)	12 m/min (0.20 m/s)	18 m/min (0.30 m/s)
LIMIT SWITCH	Mechanical	Magnetic	Mechanical	Magnetic	Magnetic
ONBOARD CONTROL UNIT	B70/1DC	B70/1DC	B70/1DC	B70/1DC	B70/1DC
ENCODER	Digital native encoder + magnetic digital SENSORED, 4096 PPR	Digital native encoder + magnetic digital SENSORED, 4096 PPR	Digital native encoder + magnetic digital SENSORED, 4096 PPR	Digital native encoder + magnetic digital SENSORED, 4096 PPR	Digital native encoder + magnetic digital SENSORED, 4096 PPR
BATTERIES RECOVERY	Optional 2 internal battery 12V 1,2AH - Optional 2 external battery 12V 4,5AH	Optional 2 internal battery 12V 1,2AH - Optional 2 external battery 12V 4,5AH	Optional 2 internal battery 12V 1,2AH - Optional 2 external battery 12V 4,5AH	Optional 2 internal battery 12V 1,2AH - Optional 2 external battery 12V 4,5AH	Optional 2 internal battery 12V 1,2AH - Optional 2 external battery 12V 4,5AH
TYPE EXIT GEAR	Z15/mod 4	Z15/mod 4	Z15/mod 4	Z15/mod 4	Z15/mod 4
OPERATING CYCLES PER DAY (OPENING/CLOSING - 24 HOURS NO STOP)	800	800	1300	1300	1000
MAXIMUM DIMENSION PRODUCT IN MM (L X W X H)	315 x 165,8 x 329	315 x 165,8 x 329	315 x 165,8 x 329	315 x 165,8 x 329	315 x 165,8 x 329
PRODUCT WEIGHT PACKED (KG)	11,7	11,9	11,7	11,9	11,9







High Speed Motor





PACKAGING

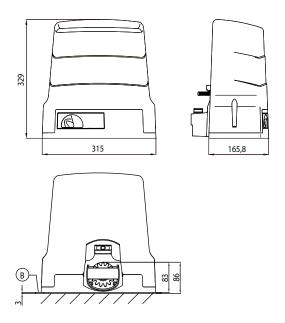
L.: 35 cm W.: 23 cm H. 35 cm



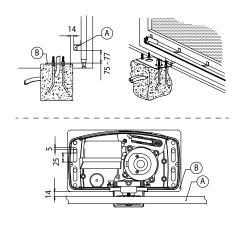
DESCRIPTION	BH30/603/HS BH30/603/HS/115	BH30/604/HS	BH30/803 BH30/803/115	BH30/804	BH30/804/R
MAX GATE WEIGHT	UP TO 600 KG	UP TO 600 KG	UP TO 1000 KG	UP TO 1000 KG	UP TO 800 KG
ONBOARD DIGITAL CONTROLLER	B70/1DC	B70/1DC	B70/1DC	B70/1DC	B70/1DC
RADIO RECEIVER TYPE	H93/RX20/I with fixed code connection H93/RX22A/I with fixed code connection H93/RX2RC/I with rolling code connection	H93/RX20/I with fixed code connection H93/RX22A/I with fixed code connection H93/RX2RC/I with rolling code connection	H93/RX20/I with fixed code connection H93/RX22A/I with fixed code connection H93/RX2RC/I with rolling code connection	H93/RX20/I with fixed code connection H93/RX22A/I with fixed code connection H93/RX2RC/I with rolling code connection	H93/RX20/I with fixed code connection H93/RX22A/I with fixed code connection H93/RX2RC/I with rolling code connection
MOTOR POWER SUPPLY	24V DC				
MOTOR MANAGEMENT TECHNOLOGY (ETC)	SENSORED technology	SENSORED technology	SENSORED technology	SENSORED technology	SENSORED technology
ENCODER TYPE	Magnetic Digital SENSORED, 4096 pulses per revolution				
MAINS POWER SUPPLY	230V 50/60 Hz				
BATTERY OPERATION	(optional) 2 internal batteries 12V DC, 1.2 Ah				
ENERGY CONSUMPTION	Very low consumption	Very low consumption	Very low consumption	Very low consumption	Very low consumption
POWER SUPPLY FOR ACCESSORIES	24V DC				
FLASHING LIGHT TYPE	24V DC LED				
OUTPUT FOR GATE OPENING INDICATOR AND AUTOMATION SYSTEM ON WARNING LIGHT	√	\checkmark	\checkmark	\checkmark	\checkmark
OUTPUT FOR COURTESY LIGHT	40W	40W	40W	40W	40W
TIMED AND GUARANTEED AUTOMATIC CLOSING	\checkmark	\checkmark	\checkmark	\checkmark	\checkmark
GATE EDGE SAFETY MANAGEMENT, 8.2K Ω OR STANDARD	\checkmark	\checkmark	$\sqrt{}$	\checkmark	\checkmark
LIMIT SWITCH TYPE	Mechanical	Magnetic	Mechanical	Magnetic	Magnetic
FORCE ADJUSTMENT IN NOMINAL MOVEMENT	\checkmark	$\sqrt{}$	V	V	V
FORCE ADJUSTMENT IN START-UP AND DECELERATION	\checkmark	\checkmark	$\sqrt{}$	\checkmark	$\sqrt{}$
OBSTACLE DETECTION (ALSO IN POSITION RECOVERY MODE) - MOTOR REVERSAL	√	√	\checkmark	\checkmark	\checkmark
SPEED ADJUSTMENT & DECELERATION	\checkmark	\checkmark	\checkmark	\checkmark	Adjustable separately in opening and closure
MANAGEMENT OF THE SLOWDOWN STARTING POINT					V
STARTING ACCELERATION (SOFT- START)	\checkmark	\checkmark	\checkmark	\checkmark	Adjustable separately in opening and closure
GUARANTEED CLOSING	$\sqrt{}$	\checkmark	$\sqrt{}$	$\sqrt{}$	$\sqrt{}$
STOPPING SPACE AND MOTOR BRAKING	\checkmark	$\sqrt{}$	\checkmark	\checkmark	\checkmark
PARTIAL OPENING CONTROL	Pedestrian entry				
HUMAN PRESENCE CONTROL	√	$\sqrt{}$	$\sqrt{}$	√	$\sqrt{}$
CONDOMINIUM FUNCTION	√	√	√ 	√ 	√
SAFETY DEVICE CONFIGURATION	√ ′	√ /	√ 	√ 	√ /
INSTALLATION TEST FUNCTION	(prog button)				
OPERATING TEMPERATURE	-20°C/+55°C	-20°C/+55°C	-20°C/+55°C	-20°C/+55°C	-20°C/+55°C
INVERTER THERMAL PROTECTION	√ -/	√ √	√ √	√ √	√ √
RESTORE FACTORY DEFAULT VALUES	√ √	√ √	√ √	√ √	√ √
B-CONNECT UNIT INPUT ON- BOARD	√ √	√ √	√ √	√ √	√ √
BATTERY OPERATION MANAGEMENT AND CONSUMPTION REDUCTION	V	V	√	√	√
SECURITY PASSWORD MANAGEMENT	\checkmark	\checkmark	\checkmark	\checkmark	\checkmark

INSTALLATION

DIMENSIONS



PREPARATIONS FOR STANDARD INSTALLATION



A = Rack B = Fastening plate (thickness 3mm)

Note: all measurements in the drawings are in millimetres

KIT

KIT BH30/605/HS

Sliding gates up to 600 Kg, mechanical limit switch

KIT BH30/606/HS

Sliding gates up to 600 Kg, magnetic limit switch

KIT BH30/805

Sliding gates up to 1000 Kg, mechanical limit switch

KIT BH30/806

Sliding gates up to 1000 Kg, magnetic limit switch

CONTENTS OF STANDARD BH30 SLIDING GATE MOTOR KIT



1 sliding gate motor with onboard digital controller



1 radio receiver with 2 fixed code channels, H93 series



2 fixed code remote control units with copying function, Synus series



1 pair of photocells, R90 series



24V DC LED flashing lamp unit with integrated antenna



1"Automatic Opening" warning notice

The composition of the kit is subject to change in the nature or quantity of the items. For the correct content of the kits always refer to the catalogue, the current sales price lists or the online product catalogue at

WWW.ROGERTECHNOLOGY.COM

OPTIONAL ACCESSORIES



BH30: EVERYTHING YOU NEED FOR A COMPLETE, PROFESSIONAL INSTALLATION

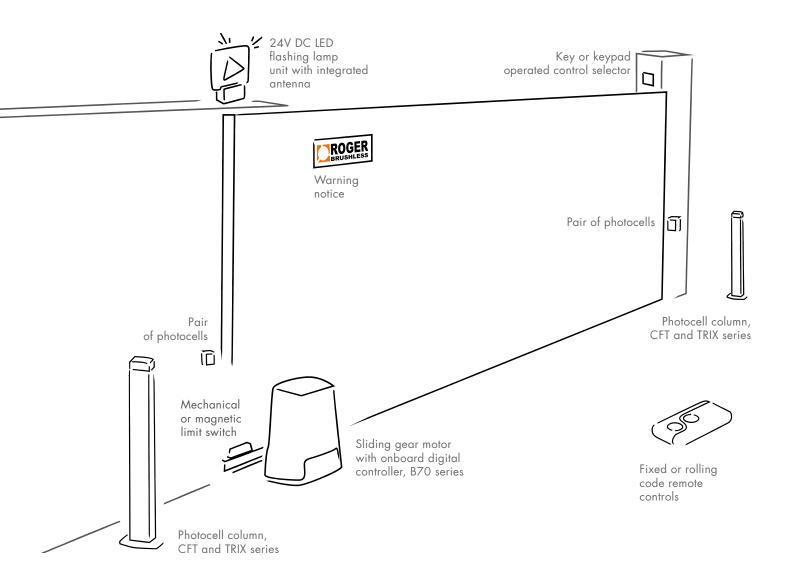
					_
1	KT214/SC	Adapter plate with stay bolts and screws H30 series	11	GA557	Roger Technology nylon rack module 4 with 6 connectors L.1000
11 11 11	KT214/SF	Adapter plate with stay bolts and screws H30 series	888	GA554	Pack of 6 spacers with screws
AP OR	KT214/SN	Adapter plate with stay bolts and screws H30 series	150	LT330	Chain drive kit for H30 BH30 series
	КТ221	Raised fastening plate for H30 series	190	LT334	1/2" X 5/16" 5 meter chain piece for LT330, with the joint
formaniament and the second	GA550	Steel rack 22x22x1000, galvanised, module 4	- ACC	R99/C/001	"Automatic Opening" warning notice
3	GA551	Steel rack 30x12x1000, galvanised, module 4, complete with spacers and			

STANDARD ACCESSORIES

vays included in the indiv	ridual product p	ackage or kit	BH30/603/HS BH30/603/HS/115	внзо/604/нѕ	BH30/803 BH30/803/115	BH30/804	BH30/804/R
0000	KT214	Fixing plate with stay bolts and screws H30 series	V	V	V	V	V
	MC773	Kit mechanical limit switch for control unit H70/103AC, H70/104AC, B70/1DC, B70/1DCHP	√		√		
	MC775	Kit magnetic limit switch for control unit H70/103AC, H70/104AC, B70/1DC, B70/1DCHP		V		V	V

STANDARD INSTALLATION

A PRACTICAL EXAMPLE FOR YOUR SUCCESSFUL INSTALLATION





SLIDING GATE





PREMIUM DEALER / PROFESSIONAL DEALER



Via S. Botticelli, 8 31021 Bonisiolo di Mogliano Veneto (TV) · ITALY T. +39 041 5937023 · F. +39 041 5937024

WWW.ROGERTECHNOLOGY.COM

