

## **BE20 SERIES**

### TODAY'S DIGITAL INTELLIGENCE MOVES YOUR GATE







## WHAT WE DO

#### INNOVATION, TOP NOTCH MECHANICS AND NEVER-ENDING TECHNOLOGICAL RESEARCH ARE THE ELEMENTS THAT MAKE ROGER TECHNOLOGY A UNIQUE AND DIFFERENT COMPANY

Starting from our first day of work we immediately gave priority to the development and production of excellent, completely Italian mechanics, based only on top quality ferrous and non ferrous raw materials and guaranteed by impeccable production and surface treatment processes. It was just a few years later, starting in the 1990s, that we created the first major step in our history, by implementing a real mass production line for completely robotised motors, thus becoming a reference outsourcer for major brands of the gate automation market.

#### PEOPLE, IDEAS AND PRODUCT EXPERIENCE

Dino Florian Founding President Development and design

From the very beginning Roger Technology has evolved and grown because it's people believe that any bright idea can lead to great change in the future. Our people are passionate and innovative in our approach to every challenge, allways pushing the boundaries to develop extraordinary products.

In our language we translate the word "experience" as passion. It is this passion that drives us in the development of revolutionary new products that serve the real needs of our customers. We understand that our customers want a product designed around the way that they work.

Primo Florian Founding partner Engineering and design

Renato Florian Founding partner Assembly and quality



## **OUR PLUSES**

#### **EXCELLENT RAW MATERIALS**

Steel, ductile cast iron, aluminium, bronze, copper and titanium have always been the main and exclusive raw materials used in the advanced engineering processes of our company.







#### **PRODUCTION TECHNOLOGY**

At Roger Technology all internal manufacturing is carried out on optimised production lines making use of very advanced technology. We have invested heavily in robotics and automated all product manufacturing phases. This ensures that all components and semi-finished products are highly reliable and are fully complient with our exceptionally high quality standards.

#### **INTERNAL ASSEMBLY**

Our highly qualified and dedicated staff oversee the fitting and assembly stages. Every piece of equipment is checked by our all italian personnel to ensure that we deliver reliable products to our customers.

#### **MADE IN ITALY**

All solutions, products, design and the complete production process of Roger Technology is developed in Italy with the use of materials of primary quality always found in the market trough partner suppliers that share the same passion and professionality of our company in developing products technologically reliable, efficient and simple in the way that they have been made for being installed and used.

## BRUSHLESS MOTOR

A DIGITAL BRUSHLESS MOTOR WITH PERMANENT MAGNETIC FIELD, DIGITAL ELECTRONICS FOR THE COMPLETE MANAGEMENT OF THE AUTOMATION SYSTEM CONTROL. DESIGNED FOR SUPER INTENSIVE USE WITH THE ADDED BENEFIT OF A SUPER LOW POWER CONSUMPTION: THIS IS ROGER BRUSHLESS

> We are the creators at the heart of the product! All of our digital brushless motors are designed and manufactured in our own factories. Using dedicated automated machines the motors are wound with ultimate precision.

#### **DIGITAL BRUSHLESS MOTOR**

Revolutionary and innovative digital Brushless motor with permanent magnetic field, three-phase sinusoidal power supply with native encoder that allows super-intensive use of the automation system with extremely low power consumption, not only providing 100% compliance with all the automation system management and safety rules, but setting new standards in gate safety.


#### **NEW GENERATION OF ELECTRONICS**

The new control unit with onboard digital Brushless controller. Without traditional relays and due to the revolutionary MOSFET quadrant system and its control technology entirely based on a DSP (Digital Signal Processor) microcontroller, it represents a new generation of electronic cards created to safely handle all movement phases of the automation system.

#### **ENGINEERING PASSION**

All the mechanical components and gears are manufactured in steel, cast iron and bronze. The automation system casings are made from titanium-reinforced die-cast aluminium. All the gears are inspected and assembled on high-quality bearings and inserted on precise seats machined to provide absolute precision between the axes.

A TECHNOLOGY THAT OFFERS MAXIMUM PERFORMANCE BUT CONSUMES LESS POWER THAN OTHER MOTORS



## COMPLETELY BRUSHLESS

#### THE REVOLUTIONARY DIGITAL MOTOR WITH 12 UNIQUE FEATURES



#### 3-PHASE DIGITAL BRUSHLESS MOTOR

A very powerful motor with substantial torque. The motor is compact and neat due to the special concentrated coil windings, it is powered by a **three phase sinusoidal system**.



#### NO PROBLEM IN THE EVENT OF POWER FAILURE

With the help of internal or external batteries and the associated battery charging card, your automation system continues to operate for a considerable time **even during prolonged power cuts**, ensuring many more operations than traditional technologies.



### SPEED, ACCELERATION AND DECELERATION WITH EXTREME ELEGANCE

The automation system with brushless digital technology creates perfect and elegant movements. With a constant force and torque at every point and with the option of varying the speed on deceleration and acceleration the system can be managed with maximum safety.



### DIGITAL AND VECTORIAL AUTOMATION CONTROLLER

The BRUSHLESS digital controller, which operates at low voltage 24V/36V DC, allows 100% control of the automation system in digital mode.Due to its operation entirely based on a DSP microcontroller the travel and all the movements of your automation system can therefore be programmed and customised easily, precisely and elegantly.



#### EXTREMELY LOW ENERGY CONSUMPTION

A motor that can operate at low voltage in super-intensive use and which can operate in environments with extremely demanding weather conditions while maintaining very low energy consumption and absorption levels. We can open a swing gate with two leaves of 2.5mt length for each single leaf, using a maximum of 40W of power.



#### MOTOR AT AMBIENT TEMPERATURE

The brushless motor was created with the main goal of being a motor for super intensive use and with a 99% efficiency. Regardless of how many operations the engine performs in a day, it allways remains cold or at the most reaches the outside ambient temperature.





#### THE DIGITAL SILENCE OF THE MOTOR

One great impact is the **silence** or the near absence of noise, generated by the BRUSHLESS motor during all its movements.



#### MOTOR FOR SUPER-INTENSIVE USE

**ONBOARD NATIVE** 

**DIGITAL ENCODER** 

The BRUSHLESS motor has a highly

precise and extremely elegant manner.

advanced native digital encoder that controls

management of automation systems in a safe,

We wanted to surprise our customers with a product that was fundamentaly different to any other product on the market. Fact: our motor remains **permanently cold** even after many days of super intensive use.



#### IMPACT, OBSTACLE DETECTION AND REVERSAL IN TOTAL SAFETY

Thanks to digital technology we are able to **detect an obstacle** and reverse the motor instantly, by simply specifying the torque of the motor, the sensitivity, the time and the travel of the reversal. All in full compliance with safety requirements.



#### SIMPLE INSTALLATION WITH A SINGLE 3-WIRE CABLE

The BRUSHLESS motor can be installed by simply connecting it using three wires! What could be easier? This will provide full digital management of your automation system thanks to the **SENSORELESS** and **SENSORED** (absolute encoder) technology incorporated in the BRUSHLESS sliding gate motors.



#### ADVANCED PRECISION ENGINEERING TO OBTAIN OPTIMAL MOTOR PERFORMANCE

We have created a mechanism that gives you the opportunity to get **the maximum performance out of the motor**. A product which combines the quality of the internal production processes, the mechanical processing and the use of high quality ferrous and non-ferrous materials.



DIGITAL, SMART, POWERFUL, ELEGANT, ROBUST AND ALL-ITALIAN



### 1 STURDY, DURABLE FORK AND NUT SCREW

The fork and nut screw rotating in the worm gear are manufactured from superior quality materials. In particular, the bronze nut screw features a completely threaded inner surface and is press-fit onto the steel fork to ensure a precise mechanical connection.

#### 2 HIGH PRECISION ENGINEERING

Reducer gears made with only with high quality materials such as aluminium, steel, cast iron and bronze; gears assembled with superior quality double shielded ball bearings to ensure absolute precision between axes.

#### **ECCENTRIC RELEASE LEVER WITH** 3 BARREL LOCK AND KEY

The eccentric release lever is operated with a practical and durable barrel lock and key. The release system uses an extremely robust and resilient eccentric lever and a double lever lock mechanism, for manually releasing the automated system when needed simply and easily.

#### 4 SIMPLE INSTALLATION NITH A SINGLE 3-WIRE CABLE

The 3 input terminal board makes connection quick, simple and easy, with the motor connected to the digital controller with a single 3-wire cable.



#### 5 ADJUSTABLE, SCREW-MOUNTED FASTENER BRACKETS

The BE20 brushless swing gate motor is equipped with screw-mounted adjustable fastener brackets, making the motor even quicker and easier to install on the gate. The brackets are oversized and manufactured from hot-galvanised carbon steel, for superior durability and to keep the motor fastened securely in place. The rear bracket offers a choice of 5 predetermined adjustment positions.



#### BRUSHLESS DIGITAL MOTOR

Digital brushless motor based on a permanent magnetic field which uses neodymium iron-boron magnets inside the rotor. With innovative high density coil windings powered by a sinusoid three-phase power system, the motor of the BE20 is powered by low voltage (24V DC/36V DC). The motor is extremely compact and operates at normal ambient temperature, making it suitable for extremely intense use and extraordinarily energy efficient.

### (7)

### ADJUSTABLE ALUMINIUM TRAVEL LIMITS

The BE20 swing gate motor is factory-fitted with two aluminium travel limits reinforced with titanium in the gate open and gate closed positions. Both travel limits are adjustable and feature a completely threaded inner surface to form a solid mechanical connection with the worm gear during contact with the fork in both directions of movement of the motor. The travel limits are easily adjustable even with the motor already installed, by simply removing the aluminium cover.

#### 8 PROTECTION BRUSHES

The extruded aluminium casing includes two specific guides for brushes preventing accidental contact and protecting and cleaning the worm gear and the relative fork. The brushes are removable and can even be replaced with the motor installed.



#### **ELEGANT, REINFORCED ALUMINIUM CASING**

The casing covering the worm gear of the motor is manufactured from anodised aluminium, and features multiple reinforcement points along its entire length. The casing is fastened to the motor housing with through bolts crossing the full width of the casing.

#### MICRO-CONTROLLER WITH DSP (10)SENSORLESS TECHNOLOGY

Simply connecting the BRUSHLESS motor to the controller with a single 3-wire cable ensures completely digital control of your automated gate system with SENSORLESS motor power control technology.

#### **DIGITAL DISPLAY**

4-quadrant digital display with 6 function keys that allow you to go through the various parameters, change their values, check error messages and input statuses and perform all the self-learning phases.



**4 QUADRANT MOSFET DIGITAL INVERTER** 

The digital controller of the digital three-phase sinusoidal motor with field oriented control uses an extremely potent and revolutionary 12 Mosfet, 4 quadrant sinusoidal control digital inverter to control motor power with vector frequency modulation.

## **TECHNICAL SPECIFICATIONS**

	BE20/200	BE20/200/HS	BE20/400
DESCRIPTION	Electromechanical actuator BRUSHLESS, low voltage, super intensive use, with native encoder onboard, irreversible, ideal for swing gates with leaf up to 2,8 mt lenght, with mechanical stopper in opening and closing.	Electromechanical actuator BRUSHLESS HIGH SPEED, low voltage, super intensive use, with native encoder onboard, irreversible, ideal for swing gates with leaf up to 2,5 mt lenght, with mechanical stopper in opening and closing.	Electromechanical actuator BRUSHLESS, low voltage, super intensive use, with native encoder onboard, irreversible, ideal for swing gates with leaf up to 4 mt lenght, with mechanical stopper in opening and closing.
POWER LINE SUPPLY	230V AC - 50Hz	230V AC - 50Hz	230V AC - 50Hz
MOTOR POWER SUPPLY	24V	36V	36V
POWER RATING	200W	200W	200W
FREQUENCY OF USE	Intensive use	Intensive use	Intensive use
THRUST	100 - 2200N	100 - 2200N	100 - 2800N
OPERATING TEMPERATURE	-20 C° +55 C°	-20 C° +55 C°	-20 C° +55 C°
PROTECTION LEVEL	IP43	IP43	IP43
REDUCTOR TYPE	Irreversible	Irreversible	Irreversible
MANOEUVRE SPEED	1,66 cm/s	3 cm/s	1,66 cm/s
OPENING TIME AT 90°	15-25 s	10-15 s	17-26 s
STROKE	400 mm	400 mm	550 mm
LIMIT SWITCH	Mechanical stopper in opening and closing	Mechanical stopper in opening and closing	Mechanical stopper in opening and closing
RECOMMENDED DIGITAL CONTROLLERS	230V: B70/2DC/BOX - 115V: B70/2DC/BOX/115	230V: EDGE1/BOX - 115V: EDGE1/ BOX/115	230V: EDGE1/BOX - 115V: EDGE1/ BOX/115
ENCODER	Digital native encoder SENSORLESS 48 PPR	Digital native encoder SENSORLESS 48 PPR	Digital native encoder SENSORLESS 48 PPR
OPERATING CYCLES PER DAY (OPENING/CLOSING - 24 HOURS NO STOP)	800	800	1000
MAXIMUM DIMENSION PRODUCT IN MM (L X W X H)	867 x 105 x 155	867 x 105 x 155	1019 x 105 x 155
PRODUCT WEIGHT PACKED (KG)	7,9	8	8,5

#### PACKAGING

BE20/200	BE20/400				
L.: 89 cm	L.: 113 cm				
P.: 13 cm	P.: 13 cm				
H. 18 cm	H. 18 cm				

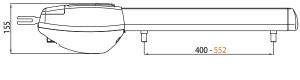


### FUNCTIONS OF AUTOMATED SWING GATE MOTOR

DESCRIPTION	BE20/200	BE20/200/HS	BE20/400		
MAXIMUM LENGTH OF SINGLE GATE LEAF	UP TO 2.8 METERS	UP TO 2.5 METERS	UP TO 4 METERS		
DIGITAL CONTROLLER	B70/2DC/BOX (BE20/200)	EDGE1/BOX (since version P3.05)	EDGE1/BOX (since version P3.20)		
RADIO RECEIVER TYPE	H93/RX20/I with fixed code connection H93/RX22A/I with fixed code connection H93/RX2RC/I with rolling code connection	H93/RX20/I with fixed code connection H93/RX22A/I with fixed code connection H93/RX2RC/I with rolling code connection	H93/RX20/I with fixed code connection H93/RX22A/I with fixed code connection H93/RX2RC/I with rolling code connection		
MOTOR POWER SUPPLY	24V DC, with self-protected inverter	36V DC	36V DC		
MOTOR POWER CONTROL TECHNOLOGY (ETPC)	Field oriented control (FOC) with SENSORLESS technology	Field oriented control (FOC) with SENSORLESS technology	Field oriented control (FOC) with SENSORLESS technology		
ENCODER TYPE	Digital SENSORLESS, 48 PPR	Digital SENSORLESS, 48 PPR	Digital SENSORLESS, 48 PPR		
MAINS POWER SUPPLY	230V 50/60 Hz	230V 50/60 Hz	230V 50/60 Hz		
BATTERY OPERATION	(optional) 2 internal batteries (in digital controller box) 12V DC, 1.2 Amp/h (optional) 2 external batteries 12V DC, 4.5 Amp/h	(optional) 2 internal batteries (in digital controller box) 12V DC, 1.2 Amp/h (optional) 2 external batteries 12V DC, 4.5 Amp/h	(optional) 2 internal batteries (in digital controller box) 12V DC, 1.2 Amp/h (optional) 2 external batteries 12V DC, 4.5 Amp/h		
ENERGY CONSUMPTION	Very low consumption	Very low consumption	Very low consumption		
NUMBER OF MOTORS	1 - 2 motors	1 - 2 motors	1 - 2 motors		
POWER SUPPLY FOR ACCESSORIES	24V DC	24V DC	24V DC		
FLASHING LIGHT TYPE	24V DC LED	24V DC LED	24V DC LED		
OUTPUT FOR GATE OPENING INDICATOR AND AUTOMATION SYSTEM ON WARNING LIGHT	$\checkmark$	$\checkmark$	$\checkmark$		
OUTPUT FOR COURTESY LIGHT	40W	40W	40W		
TIMED AND GUARANTEED AUTOMATIC CLOSING		$\checkmark$	$\checkmark$		
GATE EDGE SAFETY MANAGEMENT, 8.2K $\Omega$ Or standard	$\checkmark$	$\checkmark$	$\checkmark$		
LIMIT SWITCH TYPE	Adjustable open and closed position mechanical travel limits	Adjustable open and closed position mechanical travel limits	Adjustable open and closed position mechanical travel limits		
SEPARATE MANAGEMENT FOR MOTOR 1 - 2	$\checkmark$	$\checkmark$	$\checkmark$		
FORCE ADJUSTMENT IN NOMINAL MOVEMENT		$\checkmark$	$\checkmark$		
FORCE ADJUSTMENT IN START-UP AND DECELERATION	$\checkmark$	$\checkmark$	$\checkmark$		
OBSTACLE DETECTION - MOTOR REVERSAL					
ADJUSTEMENT IMPACT FORCE SEPARATE MOTOR 2		$\checkmark$	$\checkmark$		
SPEED ADJUSTMENT					
DECELERATION					
STARTING ACCELERATION (SOFT-START)			$\checkmark$		
GUARANTEED CLOSING			$\checkmark$		
WIND PROTECTION FUNCTION WITH GATE CLOSED			$\checkmark$		
MOTOR STOPPING DISTANCE AND BRAKING DISTANCE	$\checkmark$	$\checkmark$	$\checkmark$		
PARTIAL OPENING CONTROL	Pedestrian entry	Pedestrian entry	Pedestrian entry		
HUMAN PRESENCE CONTROL			$\checkmark$		
LOCK MANAGEMENT			$\checkmark$		
CONDOMINIUM FUNCTION					
SAFETY DEVICE CONFIGURATION			$\checkmark$		
INSTALLATION TEST FUNCTION	(prog button)	(prog button)	(prog button)		
OPERATING TEMPERATURE	-20°C/+55°C	-20°C/+55°C	-20°C/+55°C		
INVERTER THERMAL PROTECTION	√	√	√		
CURRENT ABSORPTION MAPPING SYSTEM	(MCA)	(MCA)	(MCA)		
RESTORE FACTORY DEFAULT VALUES					
INFORMATION ON USE OF MOTOR	$\checkmark$	$\checkmark$	$\checkmark$		
SECURITY PASSWORD MANAGEMENT			$\checkmark$		

## INSTALLATION

#### DIMENSIONS

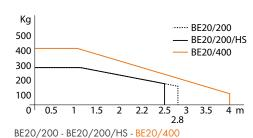




BE20/200 - BE20/200/HS - BE20/400

Note: all measurements in the drawings are in millimetres

#### **OPERATING LIMITS**



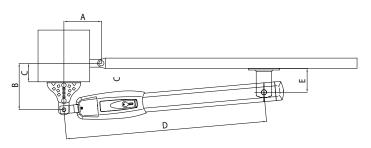
### KIT

#### **KIT BE20/210** For swing gates up to 2,8 m

#### **KIT BE20/212/HS**

For swing gates up to 2,5 m

#### PREPARATIONS FOR STANDARD INSTALLATION



BE20/200 - BE20/200/HS (Max Run = 400 mm)				<b>BE20/400</b> (Max Run = 550 mm)							
A	В	C (max)	D (max)	E	α°	A	В	C (max)	D (max)	E	α°
110	180	100	770	92	100°	120	180	150	922	125	100°
110	210	100	770	92	95°	120	200	150	922	125	95°
120	150	100	770	92	105°	150	180	150	922	125	105°
120	200	100	770	92	100°	150	220	150	922	125	100°
130	130	100	770	92	105°	170	200	150	922	125	105°
150	130	100	770	92	120°	170	270	150	922	125	120°
150	150	100	770	92	110°	200	200	150	922	125	110°
150	200	100	770	92	100°	200	240	150	922	125	100°
160	150	100	770	92	105°	220	180	150	922	125	110°
160	160	100	770	92	100°	220	200	150	922	125	100°

#### **KIT BE20/410**

For swing gates up to 4 m

#### **CONTENTS OF STANDARD BE20 SWING GATE MOTOR KIT**



The composition of the kit is subject to change in the nature or quantity of the items. For the correct content of the kits always refer to the catalogue, the current sales price lists or the online product catalogue at

#### WWW.ROGERTECHNOLOGY.COM

# **OPTIONAL ACCESSORIES**

### BE20: EVERYTHING YOU NEED FOR A COMPLETE, PROFESSIONAL INSTALLATION

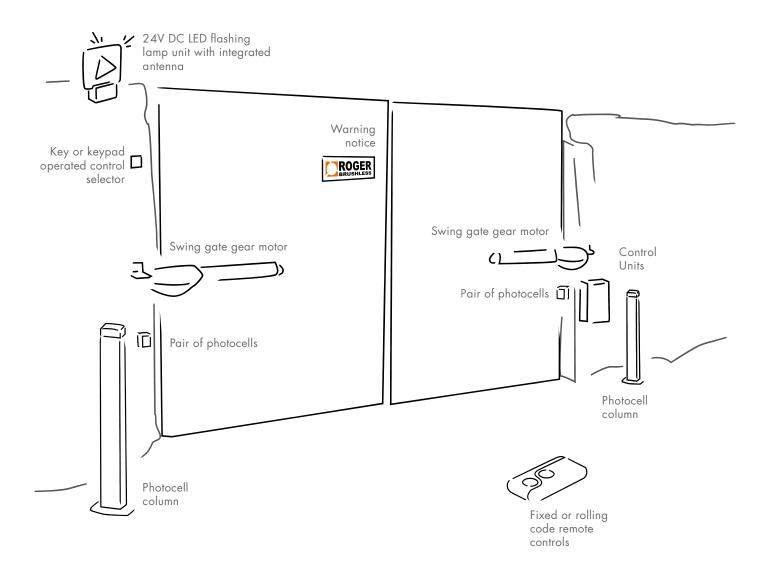


## **STANDARD ACCESSORIES**


Always included in the inc	dividual product pac	:kage or kit	BE20/200	BE20/200/HS	BE20/400
0	MC781	Kit 2 mechanical stop		V	$\checkmark$
	KT205/R	Kit of screw-adjustable long rear bracket and screw-welded long front bracket			$\checkmark$
	KT206/R	Kit of screw-adjustable short rear bracket and screw-welded short front bracket	$\checkmark$	V	

## STANDARD INSTALLATION

A PRACTICAL EXAMPLE FOR YOUR SUCCESSFUL INSTALLATION









#### PREMIUM DEALER / PROFESSIONAL DEALER



Via S. Botticelli, 8 31021 Bonisiolo di Mogliano Veneto (TV) · ITALY T. +39 041 5937023 · F. +39 041 5937024

WWW.ROGERTECHNOLOGY.COM

